



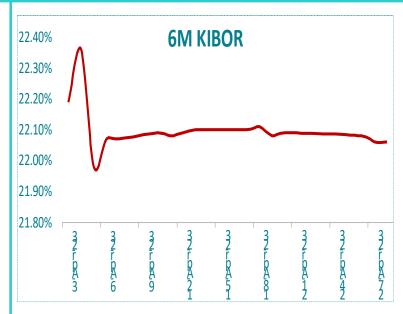


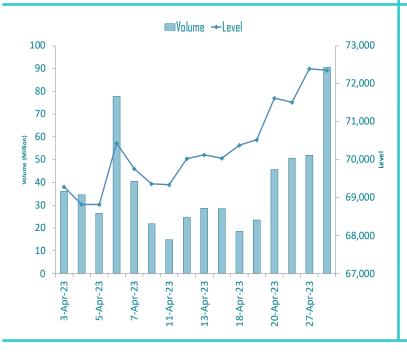
INVESTMENT: MATTERS

Market Review

Debt Market Review:

- Benchmark lending rate 6M KIBOR decreased by 0.01% to 22.06% over the month. The latest cut-off for the T-Bills auction held stood at 22.00%, 21.98%, 21.99% for 3m, 6m and 12m respectively.
- CPI for the month of Apr-2023 was 36.42% compared to 35.37% for the previous month.





Equity Market Review:

 KMI-30 Index increased by 4.35% over the month to end at 72,354 points. Average daily volume decreased over the last month to 38m. Foreign inflows of USD\$0.08 Million (net) were recorded during the month.

Currency & Commodity Review:

- The USD remained steady over the month, closing at PKR 283.80 at the interbank.
- Average crude prices decreased approximately 8.1% and 7.1% from the previous month to end at US\$79.5 (WTI) & US\$84.1 (Brent) per barrel, respectively.

EFU LIFE ASSURANCE LTD INVESTMENT MATTERS

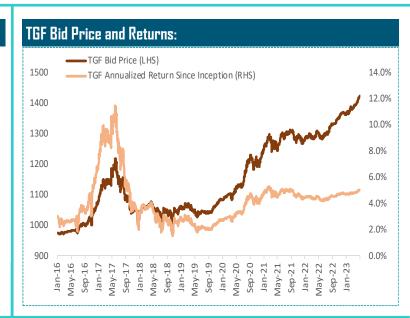
30th April 2023

Takaful Growth Fund (TGF)

Fund Objective:

TGF aims to provide stable returns with low volatility and a medium risk profile.

TGF invests in Shariah-compliant (i) deposits, (ii) Certificates of Investment (COI), (iii) government and corporate sukuk, and (iv) equities



Fund Information:

Assets Under Management*	PKR 15.7 Billion
Launch Date	09-Feb-15
Bid Price At Inception	950.00
Bid Price*	1,423.33
Category	Balanced
Pricing Mechanism	Daily (Forward)
Management Fee	1.5% per annum
Expense Ratio	0.13%
Pricing Days	Monday-Friday
Risk Profile	Medium

*30th April 2023

*3Uth April 2023	
Fund Performance:	
Calendar YTD Return	4.04%
One-Year Return	9.31%
Three-year Annualised Return	8.10%
Five-Year Annualised Return	6.05%
Cumulative Return Since Inception	49.82%
Annualised Return Since Inception	5.04%
*All returns above are net of charges	

Asset Allocation:		
	67.1%	
7.7%	■ Is	ash slamic Equity Instruments slamic Government Sukuk slamic Deposits and Sukuk

	Apr-23	Mar-23
Cash	3.5%	1.9%
Islamic Equity Instruments	7.7%	7.9%
Islamic Government Sukuk	67.1%	66.4%
Islamic Deposits and Sukuk	21.7%	23.8%
Faulty Coston Allocation		

Equity Sector A	llocation
Oil & Gas Exploration Companies	24.1%
Technology & Communication	21.2%
Fertilizer	20.1%
Commercial Banks	9.9%
Others	24.7%

Credit Quality of Portfolio		
AAA	79.7%	
AA+	6.2%	
AA	1.2%	
A +	9.2%	
A	3.6%	

EFU LIFE ASSURANCE LTD INVESTMENT MATTERS

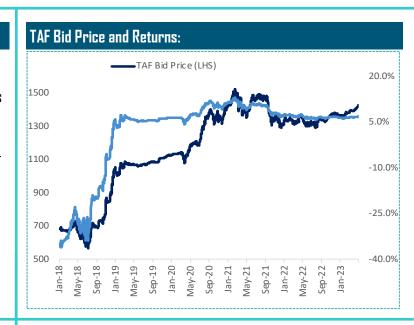
30th April 2023

Takaful Aggressive Fund (TAF)

Fund Objective:

TAF aims to provide superior Shariah-compliant risk-adjusted returns and has a high risk profile.

TAF invests in Shariah-compliant (i) equities, (ii) deposits, (iii) government and corporate sukuk, and (iv) Certificates of Investment (CDI).



Fund Information:

Assets Under Management*	PKR 893.41 Million
Launch Date	04-Apr-17
Bid Price At Inception	950
Bid Price*	1,429.43
Category	Aggressive
Pricing Mechanism	Daily (Forward)
Management Fee	1.5% per annum
Expense Ratio	0.13%
Pricing Days	Monday-Friday
Risk Profile	High

*30th April 2023

4.81%
6.00%
6.25%
16.18%
6.96%

Addet Allocation.	
75.5%	■ Cash
15.9%	■ Islamic Equity Instruments
	■ Islamic Deposits and Sukuk

Asset Allocation

8.6%

Apr-23	Mar-23		
8.6%	7.4%		
15.9%	15.9%		
75.5%	76.6%		
Equity Sector Allocation			
	25.3%		
	23.3%		
	22.4%		
	10.7%		
	18.3%		
Credit Quality of Portfolio			
·	55.6%		
	14.4%		
	15.7%		
	8.6% 15.9% 75.5% tor Allocation		

14.4%

EFU LIFE ASSURANCE LTD INVESTMENT MATTERS

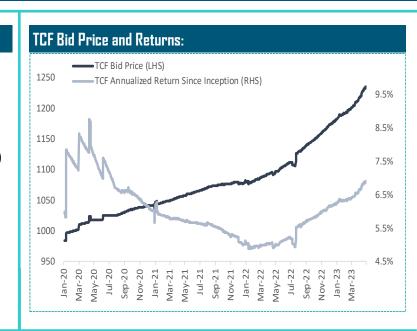
30th April 2023

Takaful Conservative Fund (TCF)

Fund Objective:

TCF aims to provide Shariah-compliant returns and has a low risk profile.

TCF invests in Shariah-compliant (i) deposits, (ii) government and (iii) Certificates of Investment (CDI).



Fund Information:

Assets Under Management*	PKR 1.17 Billion
Launch Date	23-May-19
Bid Price At Inception	950
Bid Price*	1,236.43
Category	Income Fund
Pricing Mechanism	Daily (Forward)
Management Fee	1.5% per annum
Expense Ratio	0.13%
Pricing Days	Monday-Friday
Risk Profile	Low

*30th April 2023

Fund Performance:

Calendar YTD Annualised Return	
One-Year Return	
Three-year Annualised Return	

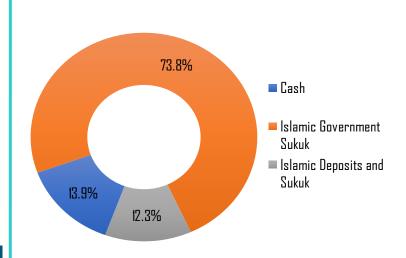
Annualised Return Since Inception	6.92%
Weighted average time to maturity (years)	2.82

4.52%

12.70%

6.68%

Asset Allocation:



	Арг-23	Mar-23
Cash	13.9%	6.6%
Government Debt	73.8%	75.9%
Other Debt	12.3%	17.5%

Credit Quality of Portfolio		
AAA	70.1%	
Α+	21.0%	
A	8.9%	