



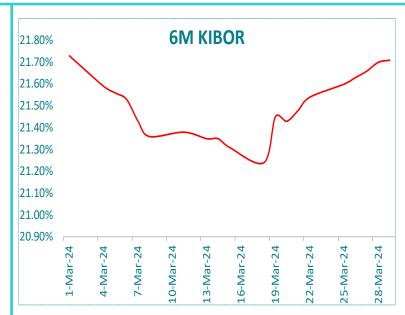


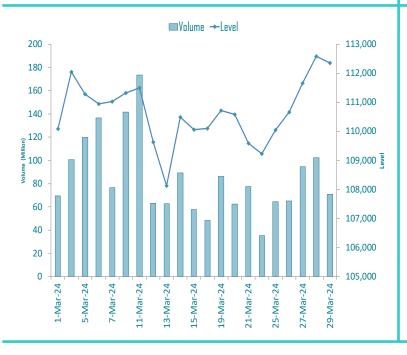
INVESTMENT: MATTERS

Market Review

Debt Market Review:

- Benchmark lending rate 6M KIBOR declined by 0.02% to 21.71% over the month. The latest cut-off for the T-Bills auction held stood at 21.66%, 20.39%, 20.90% for 3M, 6M, and 12M, respectively.
- CPI for the month of March 2024 was 20.68% compared to 23.06% for the previous month.





Equity Market Review:

KMI-30 Index increased by 3.23% over the month to end at 112,364 points. Average daily volume fell over the last month to 86mn. Foreign inflow of USD\$15.33mn (net) was recorded during the month.

Currency & Commodity Review:

- The PKR appreciated against the USD over the month by 0.42%, closing at PKR 277.9 at the interbank.
- Average crude prices increased by 5.18% and 3.77% from the previous month to end at US\$83.2 (WTI) & US\$87.5 (Brent) per barrel, respectively.

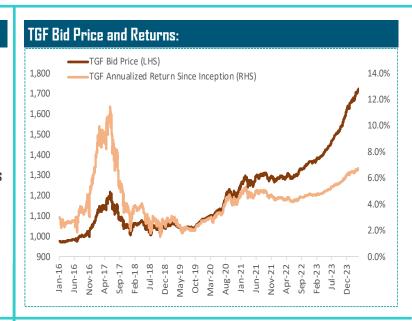
EFU LIFE ASSURANCE LTD INVESTMENT MATTERS

Takaful Growth Fund (TGF)

Fund Objective:

TGF aims to provide stable returns with low volatility and a medium risk profile.

TGF invests in Shariah-compliant (i) deposits, (ii) Certificates of Investment (COI), (iii) government and corporate sukuk, and (iv) equities



Fund Information:

Assets Under Management*	PKR 20.87 Billion
Launch Date	09-Feb-15
Bid Price At Inception	950.00
Bid Price*	1,727.25
Category	Balanced
Pricing Mechanism	Daily (Forward)
Management Fee	1.5% per annum
Expense Ratio CYTD	0.38%
Pricing Days	Monday-Friday
Risk Profile	Medium

*31st March 2024

טופר ויוםו פון בטבד	
Fund Performance:	
Calendar YTD Return	5.25%
One-Year Return	23.43%
Three-Year Annualised Return	10.95%
Five-Year Annualised Return	10.32%
Cumulative Return Since Inception	81.82%
Annualised Return Since Inception	6.76%
*All returns above are net of charges	

71.196 Cash Islamic Equity Instruments Islamic Deposits and Sukuk Mutual funds

	Mar-24	Feb-24	
Cash	0.5%	1.2%	
Islamic Equity Instruments	13.3%	13.1%	
Islamic Government Sukuk	71.1%	71.2%	
Islamic Deposits and Sukuk	14.3%	13.6%	
Mutual Funds	0.9%	0.9%	
<u>Others</u>	0.0%	-0.1%	
Equity Sector Allocation			
Oil & Gas Exploration Companies	28	3.9%	
Fertilizer	17	7.8%	
Commercial Banks	11	.7%	
Power Generation & Distribution	10.2%		
Cement	8.3%		
Others	23.1%		
Credit Quality of Portfolio			
AAA	82.7%		
AA+	8	.0%	
AA-	4.8%		
A+ and Lower	4.6%		

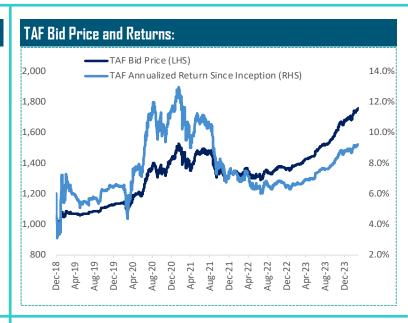
EFU LIFE ASSURANCE LTD INVESTMENT MATTERS

Takaful Aggressive Fund (TAF)

Fund Objective:

TAF aims to provide superior Shariah-compliant risk-adjusted returns and has a high risk profile.

TAF invests in Shariah-compliant (i) equities, (ii) deposits, (iii) government and corporate sukuk, and (iv) Certificates of Investment (CDI).



Fund Information:

Assets Under Management* PKR 1.17 Billion Launch Date 04-Apr-17 950 **Bid Price At Inception** Bid Price* 1,762.02 Category Aggressive Pricing Mechanism Daily (Forward) 1.5% per annum Management Fee Expense Ratio CYTD 0.38% **Pricing Days** Monday-Friday Risk Profile High

*31st March 2024		
Fund Performance:		
Calendar YTD Return	5.81%	
One-Year Return	26.02%	
Three-Year Annualised Return	7.39%	
Five-Year Annualised Return	10.40%	
Annualised Return Since Inception	9.23%	
*All returns above are net of charges		

Asset Allocation:	
79.1% 24.3%	 Cash Islamic Equity Instruments Islamic Deposits and Sukuk Other

	Mar-24	Feb-24	
Cash	1.0%	0.6%	
Equity	24.3%	23.3%	
Other Debt	79.1%	76.7%	
Other	-4.4%	-0.6%	
Equity Sector Allocation			
Oil & Gas Exploration Companies	2	9.8%	
Fertilizer	18.1%		
Cement	13.7%		
Power Generation & Distribution	10.5%		
Technology & Communication	10.5%		
Others	17.4%		
Credit Quality of Portfolio			
AAA	6	6.1%	
AA+	10.9%		
AA-	11.8%		
A	11.2%		

31st March 2024

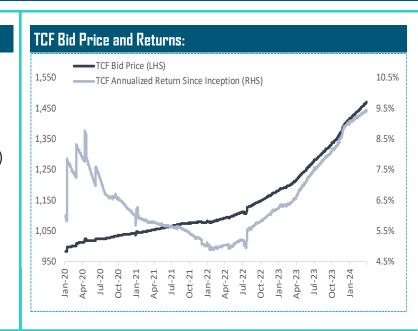
EFU LIFE ASSURANCE LTD INVESTMENT MATTERS

Takaful Conservative Fund (TCF)

Fund Objective:

TCF aims to provide Shariah-compliant returns and has a low risk profile.

TCF invests in Shariah-compliant (i) deposits, (ii) government and (iii) Certificates of Investment (COI).



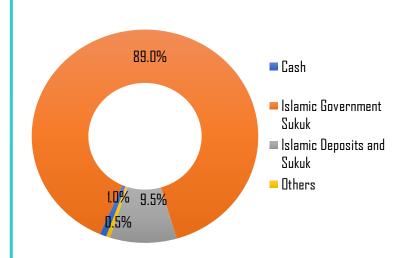
Fund Information:

PKR 2.47 Billion
23-May-19
950
1,473.13
Income Fund
Daily (Forward)
1.5% per annum
0.38%
Monday-Friday
Low

*31st March 2024

Fund Performance:	
Calendar YTD Annualised Return	18.00%
One-Year Return	21.08%
Three-Year Annualised Return	11.77%
Annualised Return Since Inception	9.45%
Weighted average time to maturity (years)	2.13
*All returns above are net of charges	

Asset Allocation:



	Mar-24	Feb-24
Cash	1.0%	12.9%
Government Debt	89.0%	80.6%
Other Debt	9.5%	5.6%
Other	0.5%	0.8%
Credit Quality of Portfolio		
AAA	8!	9.5%
AA-	1	.2%
A+	1.0%	

4.3%